





## KONE as an investment

Equity story 2024

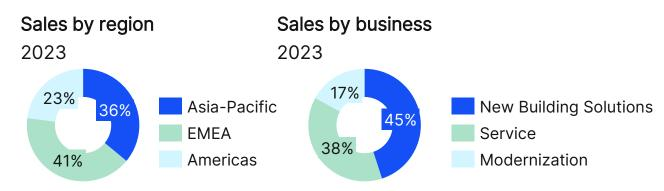
#### KONE as an investment

- → Global leader in a long-term growth industry
- Stability through the life cycle business model
- Competitiveness from customer centricity, innovations and productivity
- A capital-light and cash-generative business model
- Long-term growth supported by sustainability



#### **KONE** today

- One of the global leaders in the elevator and escalator industry
- We offer innovative, intelligent and sustainable New Building Solutions, ensure the safety and availability of equipment in operation and offer modernization solutions for aging equipment
- Founded in Finland in 1910, significant family ownership in the 4th generation
- >60,000 employees and close to 600,000 customers
- Sales EUR 11.0 billion and adjusted EBIT EUR 1.2 billion in 2024
- Listed on the Nasdaq Helsinki, market cap EUR 23 billion on December 31, 2023







#### **KONE** in numbers

As a global leader in the elevator and escalator industry, we move more than a billion people every day.

Founded in

1910

More than 100 years of experience in the elevator industry

Over

750

units delivered per day

Over

1.6M

lifts in service

~89%

of customer feedback on cooperation with KONE is positive\*



60,000+

employees

<600,000

Customers worldwide

WHY INVEST IN KONE | © KONE CORPORATION



#### Our three distinct business lines – for a full lifecycle







#### **NEW BUILDING SOLUTIONS**

 Our versatile product portfolio features a wide range of innovative products for all types of buildings, from low and mid-rise structures to the world's tallest skyscrapers: Future-proof solutions for all types of buildings, which combine connectivity and sustainability.

#### **SERVICE**

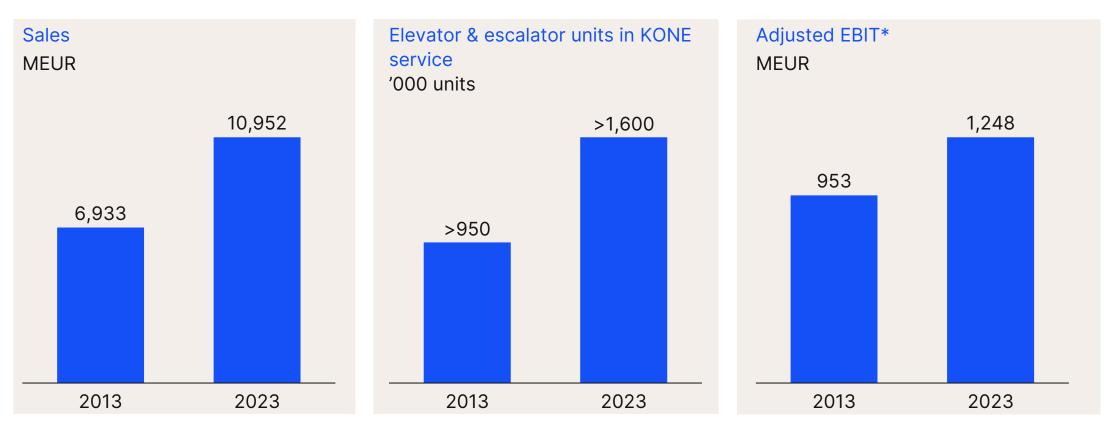
 We lead the industry in advanced maintenance services for equipment.
 Our expert technicians use the latest smart digital tools to make sure our customers' equipment performs reliably and safely.

#### **MODERNIZATION**

 Our modernization services help customers determine when and how to upgrade equipment to ensure a lifetime of optimal operation and to maximize customers' return on investment.



### We have grown significantly over the decade



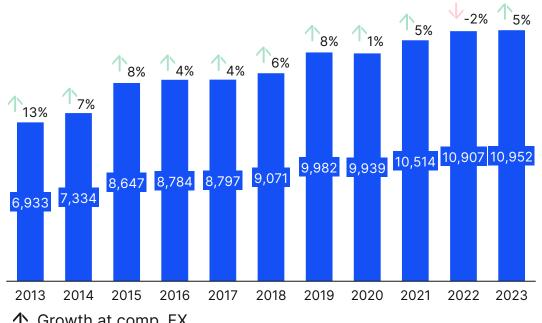
<sup>\*</sup>KONE presents adjusted EBIT as an alternative performance measure to enhance comparability of business performance between reporting periods. In January–December 2023, items affecting comparability amounted to EUR 48.3 million including EUR 57.7 million costs recognized on restructuring measures and a positive effect of EUR 8.0 million recognized on completion of the sale of operations in Russia. In the comparison period, items affecting comparability included a charge for the impairment of assets and recognition of provisions for commitments in Russia and Ukraine as well as restructuring costs.



#### Steady growth in sales indicate a resilient underlying business model

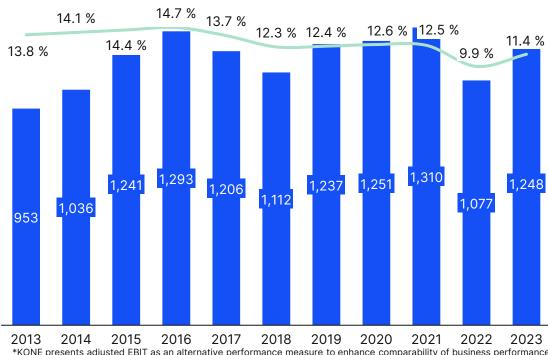
KONE has been able to consistently increase its sales through different economic cycles

Sales, MEUR



↑ Growth at comp. FX

Over time, the growth has been profitable Adjusted EBIT\*, %, MEUR



\*KONE presents adjusted EBIT as an alternative performance measure to enhance comparability of business performance between reporting periods. In January–December 2023, items affecting comparability amounted to EUR 48.3 million including EUR 57.7 million costs recognized on restructuring measures and a positive effect of EUR 8.0 million recognized on completion of the sale of operations in Russia. In the comparison period, items affecting comparability included a charge for the impairment of assets and recognition of provisions for commitments in Russia and Ukraine as well as restructuring costs.



### Our strategy: Sustainable success with customers



### We are in a growth industry with three strong megatrends backing our strategy and providing opportunities



#### Urbanization

The world's cities are continuing to grow and there is also an increasing need to modernize existing buildings. We want to help our customers in making cities smart, sustainable, and better places to live.

There are 4 billion people living in urban areas today and 200,000 people are moving to urban areas every day. By 2050, around 7 billion people are expected to move to urban areas.



#### Sustainability

Climate change is the biggest challenge of our lifetime. There is also increasing interest in health and well-being and growing expectations around human rights and diversity and inclusion.

We want to be the leader in sustainability – not only in our own industry, but also beyond.




#### Technology

Advancements in technology are rapidly changing our lives.


We can harness technology to resolve many of the challenges brought by rapid urbanization and climate change. We can also bring new solutions and value to our customers and smarter ways of working to our employees.



#### How we live, work and commute is changing



Homeowners and tenants expect convenience and better services and experiences



New ways of working and growing building intelligence lead to redesigning offices



Efficient public transport is a key enabler for sustainable cities, with increased expectations for its healthiness and safety



Our mission at KONE

# Improve the flow of urban life



Our vision

### KONE creates the best People Flow experience



### Sustainable success with customers


The shift we drive with our strategy



Sustainability in everything we do



Increasing the value we create for our customers







#### Where to win

Where we grow faster than the market and how we differentiate

- Core products and services
- New solutions for customer value
- Smart and sustainable cities
- Service business in China



#### Ways to win

How we develop KONE Way and our capabilities to succeed in a dynamic environment

- Empowered people
- Marketing and sales renewal
- Lean KONE
- Digital + physical enterprise



Wide global exposure and strong position in the key growth markets



### The majority of the New Building Solutions demand is in the APMEA-area, China has the largest installed base



#### North America

- A key service market aside Europe
- Non-residential segments comprise the majority of market volumes
- Aging installed base provides structural growth opportunities in Modernization



#### Europe

- A mature market
- Residential is the largest market segment
- Aging elevator base provides structural growth opportunities in Modernization



#### Asia-Pacific, Middle East and Africa (APMEA-area)

- A mix of developing and more mature markets
- India is the second largest New Building Solutions market globally
- Residential is the largest segment



#### **Greater China**

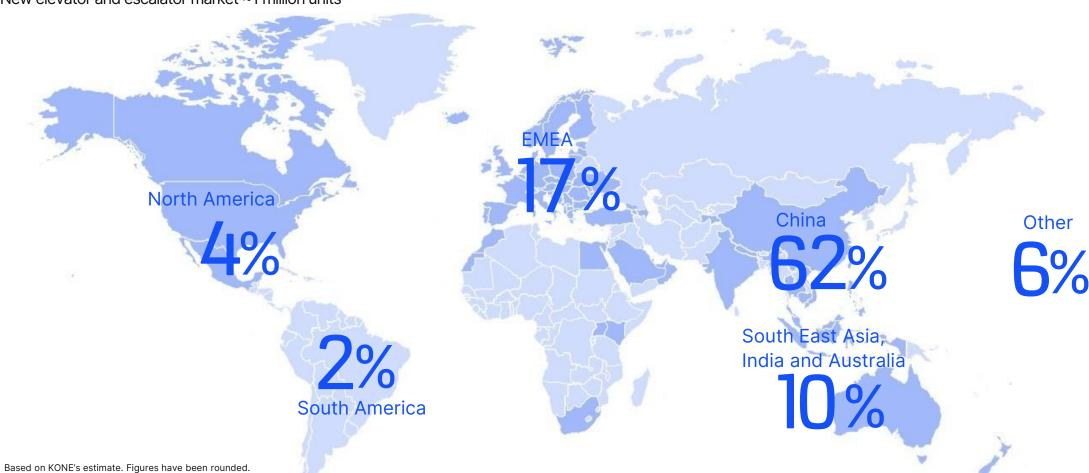
- The largest New Building Solutions market globally
- Strongly growing Modernization and Service opportunity
- Residential is the largest segment



#### China is by far the largest New Building Solutions market

#### Share of different regions out of total market

New elevator and escalator market ~1 million units





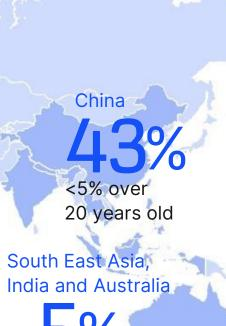
### Around half of Service and Modernization in mature markets, biggest growth potential in developing markets

#### Share of different regions out of total market

Elevators and escalators in operation (>20 million units)







~20% over

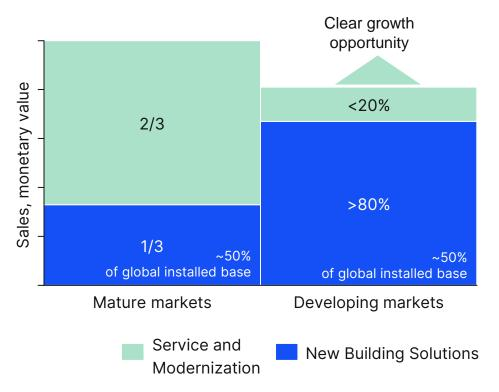
20 years old





#### Significant growth potential in developing markets

Large OEMs' typical sales split in mature and developing markets Illustrative



Growth opportunities in all three businesses

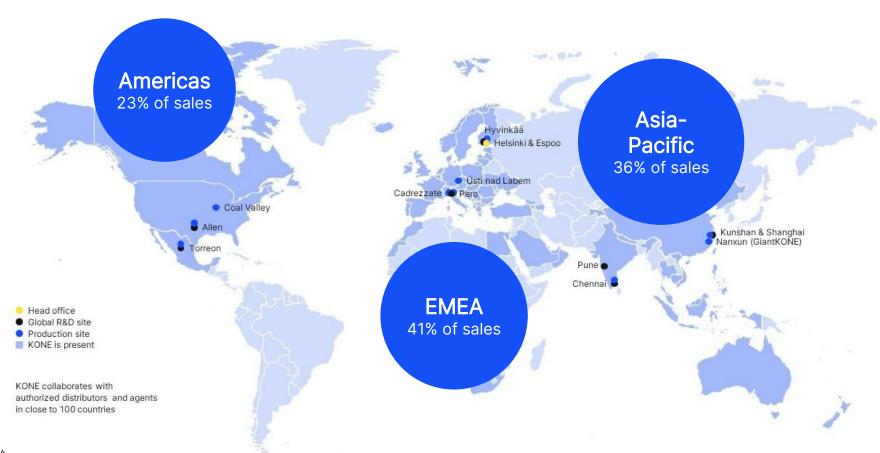


- Asia-Pacific is a key growth market in both businesses
- Technological disruption and changing customer needs offer an opportunity for new services
- Growth opportunities in Service and Modernization from maturing and growing Service base

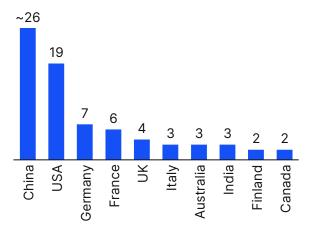


### Our geographic coverage is broad, and the diversified global footprint provides stable cash flows

#### **KONE in 2023**



KONE has its own operations in more than 60 countries. Additionally, KONE collaborates with authorized distributors and agents in close to 100 countries.



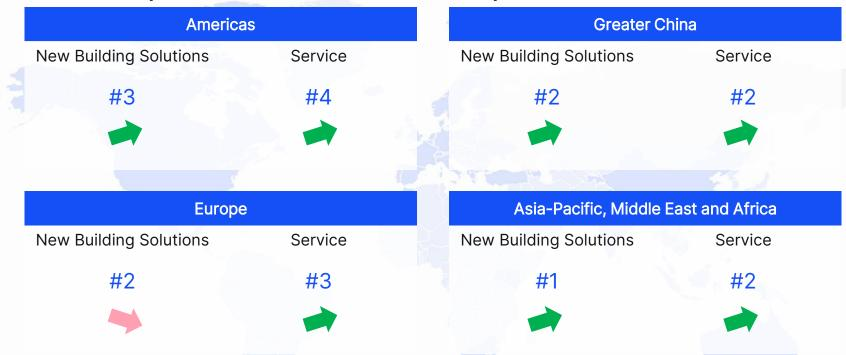


# KONE is one of the leading companies in the industry and has a strong market position especially in the growing Asian markets

#### Global E&E markets in 2023

- New Building Solutions market was <1 million units
- Service market was <25 million units</li>
  - Close to 10 million of these units >20 years old

#### KONE's market position and market share development (units)



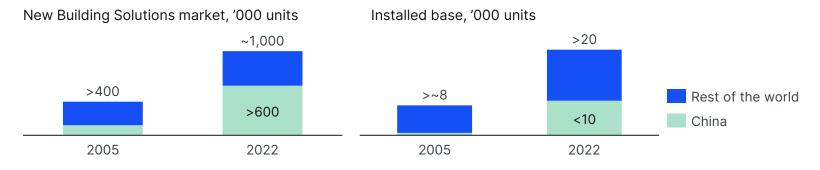
Based on KONE's estimates. Market shares have been calculated for regions where KONE has presence. Service market share includes both service base and units in first service.



### KONE is a market leader in China, the world's largest E&E market

- KONE is #2 in New Building Solutions market and in Service
- >30,000 customers, including 16/20 of China's top developers
- China accounts for ~25% of KONE's sales
- New Building Solutions stands for ~75% of KONE's sales in China, Service and Modernization for ~25%
- <5% of elevators in China are >20y old
- The market is shifting towards Service and Modernization, offering clear growth potential

#### China has multiplied its share of both the New Building Solutions market and global installed base



#### KONE's New Building Solutions orders received in China vs market development

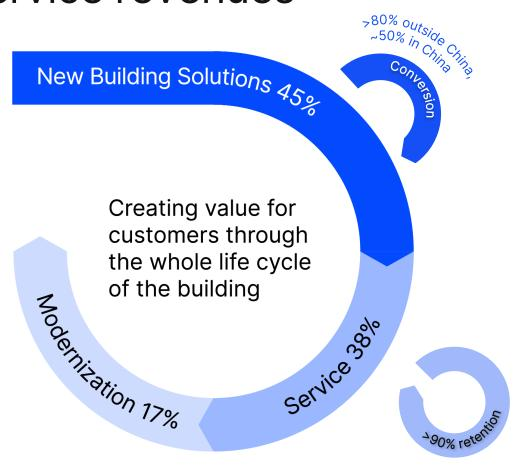




# Stability through the life cycle business model



### Lifecycle business model with high share of stable, recurring service revenues



#### Our three businesses support each other

- → New Building Solutions driven by urbanization and demographic change
- → New Building Solutions deliveries drive growth of recurring Service business
- → Strong Service base is crucial in Modernization
- → Aging installed base and higher requirements for efficient people flow, safety and sustainability drive Modernization growth



# KONE's differentiated approach throughout the lifecycle of a building

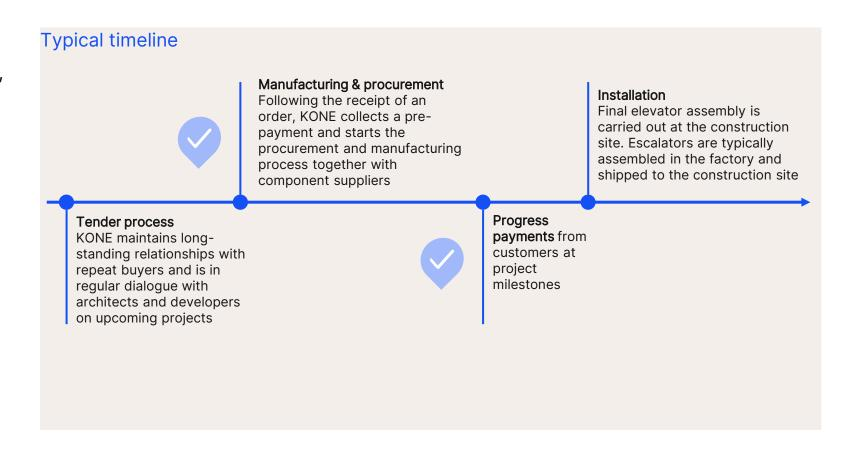
	Concept development and planning New construction			Upgrade ing needs upgrading
How we serve our customers	Designing differentiated and functioning buildings together	Reliable partner in execution	Uninterrupted people flow and true service mindset	Analyzing people flow for improved building functionality
Examples of KONE solutions	Strong core offering incl. KONE DX Class & special solutions e.g. KONE UltraRope	KONE JumpLift	KONE Care KONE 24/7 Connected Services	KONE People Flow Planning and Consulting



### In New Building Solutions, we offer innovative solutions and smooth project execution

#### Key charcteristics

- KONE helps its customers developers, builders, consultants, architects and building owners - build wellfunctioning, future-proof buildings
- During construction, our strengths are reliability and support in ensuring smooth and efficient project execution
- Our offering is modular and modified to local needs
- The production consists largely of the assembly of sourced components, only selected components are produced inhouse

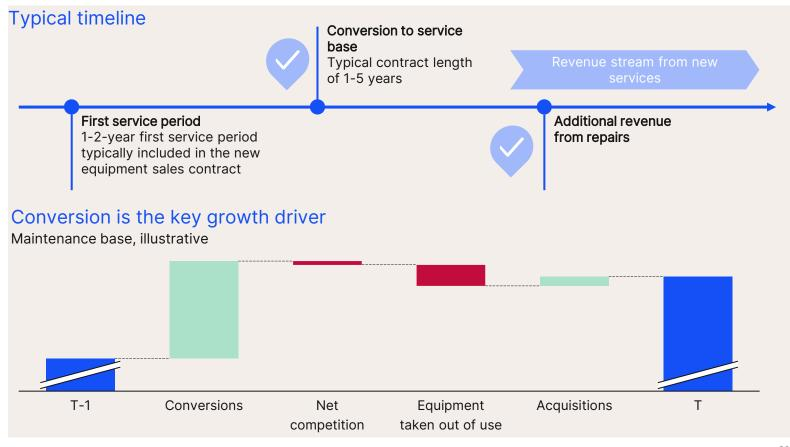




### Service ensures safety and reliability, and provides stability and resilience to market cyclicality

#### Key charcteristics

- Customers include building owners, housing corporations and facility managers
- Elevator and escalator maintenance is legally required in most countries
- Growth of Service base driven by conversions from New Building Solutions sales after first service period
- New digital services providing added value for customers
- KONE services both equipment manufactured by KONE as well as other brands

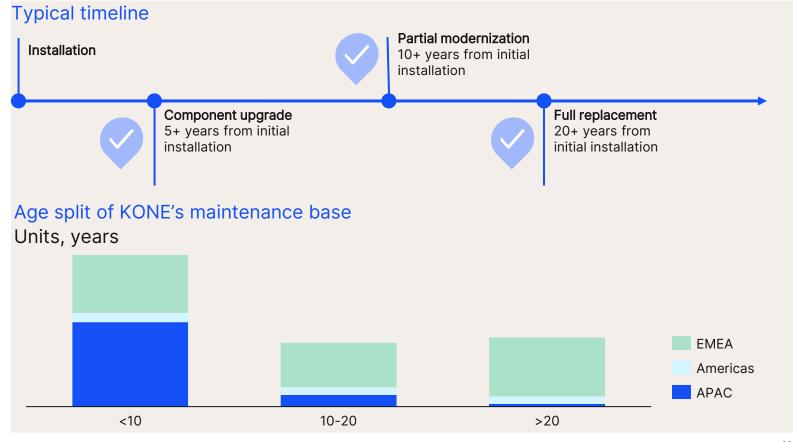




### Modernization: from component upgrades to full replacements

#### Key charcteristics

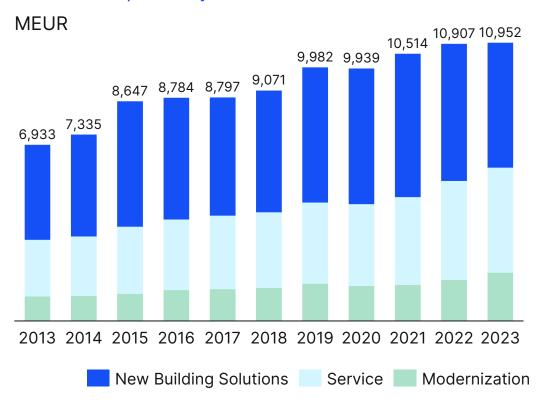
- Customers include building owners, housing corporations, facility managers
- The length of the modernization cycle depends on the usage of the building
- Over half of the E&E in operations in the mature markets is >20 years old, providing significant modernization potential
- · Regions at different maturities
- Substantial growth potential in APAC
- Changing use of buildings and higher customer requirements increasingly important drivers



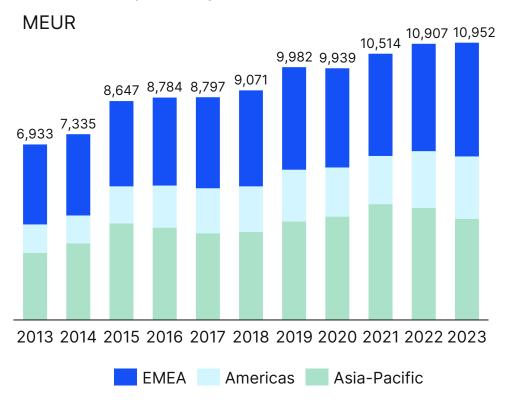


### The balanced footprint and the growth in Service and Modernization makes the business resilient throughout cycles

#### Sales development by business



#### Sales development by area





Competitiveness from customer centricity, innovations and productivity



### Services created together with customers are helping us differentiate today



#### **KONE Care**

New way of selling maintenance contracts tailored according to customers' individual needs



#### KONE 24/7 Connected Services

Predictability, safety and transparency through connectivity and intelligence



### KONE People Flow Planning and Consulting

Making buildings more functional and adaptable by analyzing people flow patterns and suggesting solutions


### Service and Modernization are resonating well with customers

#### **KONE Care**

- Differentiator in the Service customers appreciate customization to their needs
- Positive impact on Service contract value
- Service base rotates slowly, contract penetration takes time

#### **KONE 24/7 Connected Services**

- + Ensures well-functioning buildings for our customers
- + Significant incremental revenue opportunity per unit in Service
- Requires new competencies in sales, we have been focusing on training salesforce



### Innovating with a collaborative approach

#### **R&D** at KONE

- ~4,800 granted or pending patents globally
- Seven global R&D centers
- ~1,600 technology professionals work in our R&D
- Partnerships with technology companies
- Increasing amount of cocreation with customers

We have scaled up our R&D investments in the past few years

R&D expenditure





#### Innovations which have changed the industry





1996
KONE MonoSpace®
machine-room-less
elevator



2011 KONE EcoMod™ escalator modernization solution



2013
KONE UltraRope ®
high-rise hoisting
technology



2017
KONE 24/7
Connected
Services



XONE Care DX smart and sustainable maintenance

2001

KONE JumpLift construction time elevator



2012

Next generation KONE MonoSpace® and MiniSpace® elevators



2014

KONE NanoSpace™ elevator modernization solution



#### 2019

KONE DX Class elevators with built-in connectivity



### We are investing for a digital future in our entire business



CONNECTED CUSTOMERS
Increased business value
through better communication and
productivity



CONNECTED EQUIPMENT
Connecting >1 million
units to the cloud



CONNECTED USERS

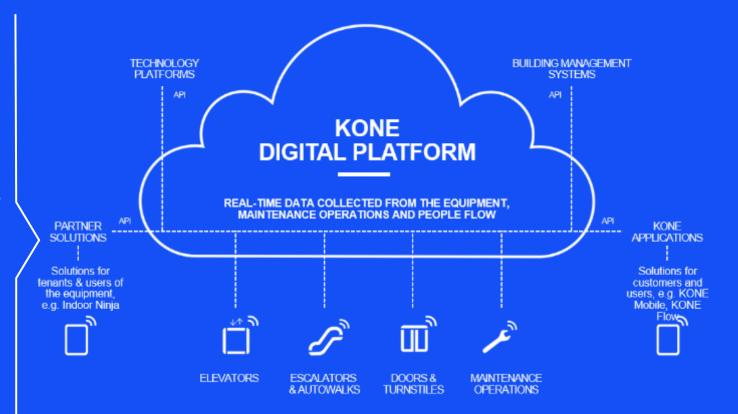
New, personalized experiences

for users in residential and

commercial

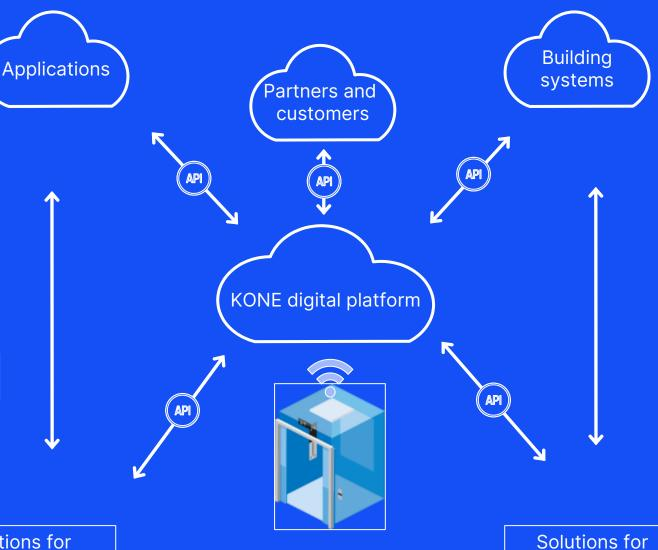


CONNECTED EMPLOYEES
Supporting the collaboration and efficiency of our people and new mobile tools





Connectivity
enables services
for customers and
users



Solutions for tenants & passengers

building managers

## Using digital tools, APIs and data, we can help create smoother people flow



#### IMAGINE...



Lack of congestion



**Effortless** navigation



No cross-flows



Clear guidance Fewer bottlenecks

?

and timely information sharing



Quick and secure access



Shorter travel times in elevators



Sophisticated and connected digital solutions



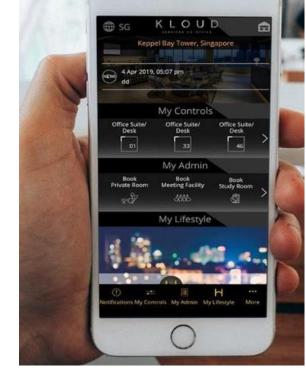


Gaussian Robotics' autonomous robots automate cleaning tasks for improved productivity and performance.

# Giving options for new and exciting services



Blindsquare navigational app for the blind and visually impaired, integrated with KONE equipment.



Customer apps for visitor management, navigation and smart office services

Dedicated to People Flow™

## KONE DX class

Create value with connected people flow solutions

Connecting elevators with new services using KONE's digital platform and secure APIs

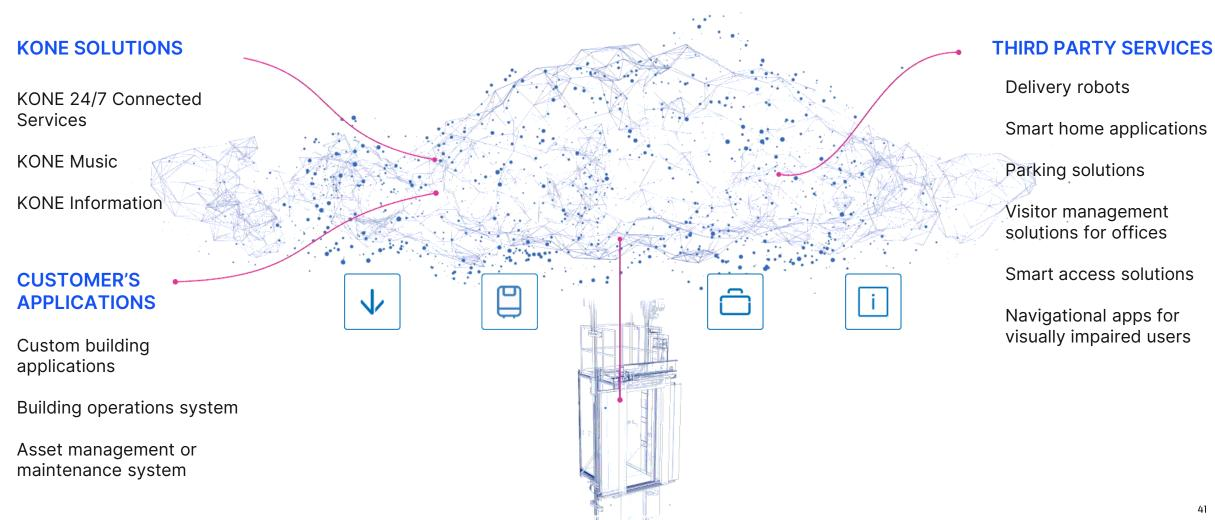
Differentiating with a redefined user experience

Customizable, multisensory experiences and enhancements like anti-stain, -scratch and -bacterial surfaces materials

Partner for smarter buildings

Next-generation planning tools, sustainable materials and expert support in building smarter and greener and keeping projects on track

### What do the connected KONE DX class elevators enable?



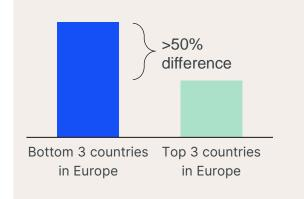


## Quality and productivity go hand in hand

# Improving productivity and quality is a continuous effort and a sum of many small actions

- We employ different techniques and tools (e.g. Lean, Six Sigma, Kaizen) to improve the productivity and quality of our operations
- Digitalization enables productivity improvements e.g. in field operations and sales management
- In Service, the density of the Service base and growth of the service network are important profitability drivers
- In New Building Solutions and Modernization, installation efficiency is a key
- Together with value selling, the standardized KONE platform and the modularized components improve productivity and profitability
- We encourage our employees to take part in improving quality and productivity

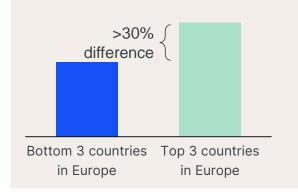
#### Example: Shortening the lead time to handover in new equipment



#### **Benefits**

- Faster delivery to the customer
- Better profitability and lower inventories

#### Example: Improving the first fix rate in maintenance



#### Benefits

- Better uptime for customers
- Better profitability



# A capital-light and cash-generative business model



# KONE's business model is flexible and capital-light, yielding a high return on capital



#### Flexible cost structure and low capex

- Subcontracting in installation and component suppliers complement own operations
- Low amount of fixed costs
- Relatively low level of tangible and intangible assets



# Strong cash generation and good dividend yield

- Advance and progress payments from customers enable negative working capital and strong cash generation
- Strong cash flow has allowed steadily developing dividends



#### High return on capital employed

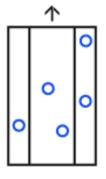
 Good profitability combined with the capital light business model enable high return on capital



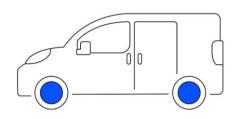
# We leverage a capital-light and efficient network of suppliers, KONE factories and distribution centers



Largely co-located and competitive supplier base



on manufacturing of key components and testing



Efficient material flows through strategically located distribution centers

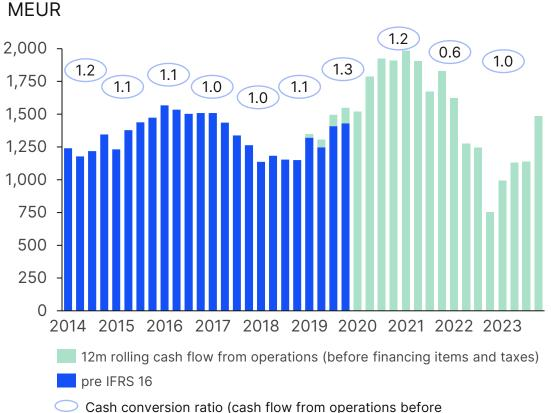


The final assembly at customers' installation sites



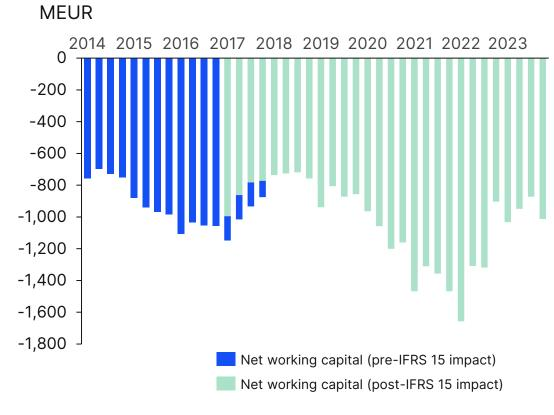
# We have a cash-generative business model

# High operative cash flow generation and cash conversion



financing items and taxes / EBITDA)

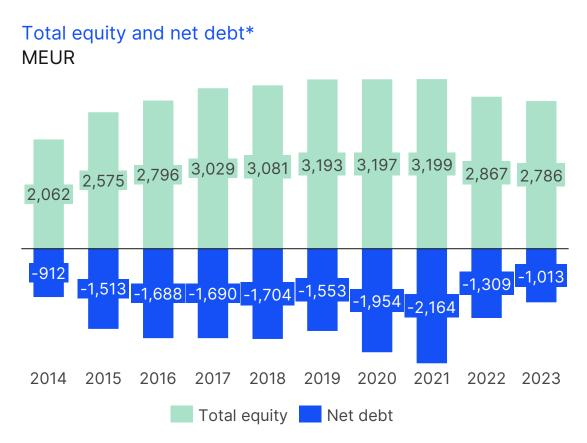
#### Negative net working capital

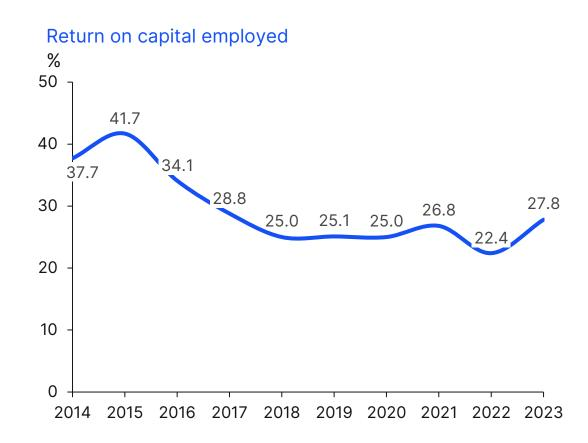




47

# Our balance sheet is strong and our business model enables a high return on capital



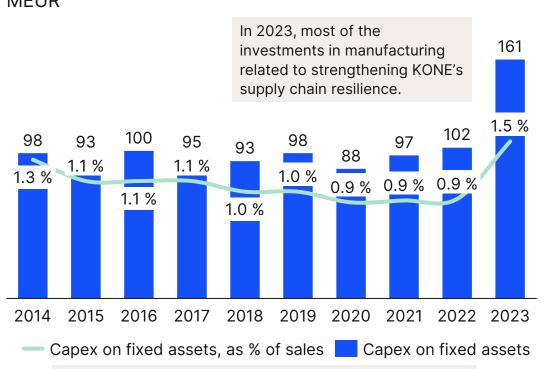


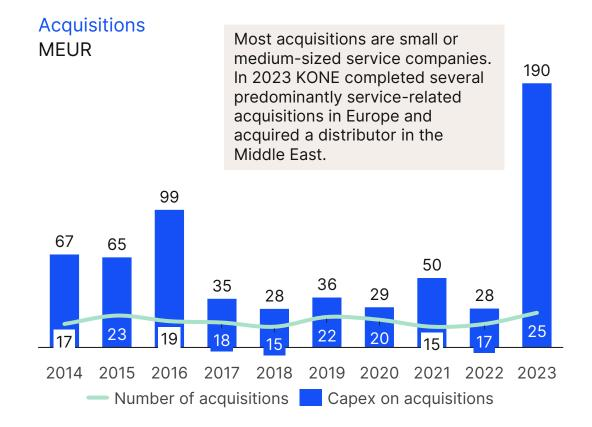
<sup>\*</sup> IFRS 16 increased the 2019 opening interest-bearing debt by EUR 358 million



# Low capital expenditure requirement, continued stream of small bolt-on acquisitions

## Capital expenditure on fixed assets MEUR





Capital expenditure on leasing agreements including IFRS 16 was EUR 161.1 million in 2023 (2022: 107.5 million).



# Good financial development has enabled a steadily developing dividend

- Dividend payout in 2023: 97.8% of earnings per share
- Effective dividend yield\* in 2023: 3.9%



<sup>\*</sup> Calculated based on the price of class B shares at end of reporting period



## We remain committed to our financial targets

- Given the capital and asset structure of KONE, the aim is not to maximize the EBIT margin in the short term, but rather to grow the absolute EBIT in an optimal way over the long term and as a result maintain a strong return on capital employed
- The relative EBIT margin target is relevant in ensuring that growth and productivity improve continuously
- KONE has not defined a time frame for the achievement of these financial targets

# **Growth**Faster than the market

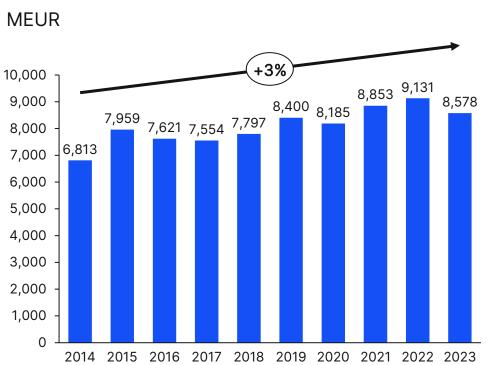
Profitability EBIT 16%

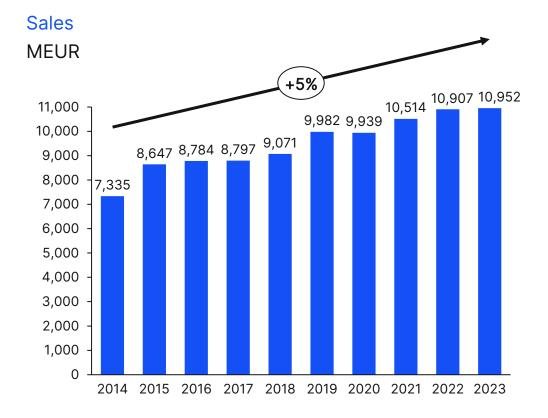
Cash flow Improved working capital rotation



# Consistent growth over the past 10 years, 2023 orders impacted by the market backdrop

#### Orders received







# We remain focused on earnings growth and improving profitability

#### Increasing the value per unit



- Improved differentiation by having differentiated value propositions for different types of customers
- Creating value for customers in new ways both new equipment and services

#### Lowering the cost per unit



- Further product harmonization
- Continuous focus on quality and productivity
- Improving fixed cost leverage



# Long-term growth supported by sustainability



# We strive to be a leader in sustainability – not only in our industry but also beyond

For us sustainability is...

# ... a source of innovation and competitive advantage

- KONE is a pioneer in developing energy-efficient solutions, which help our customers certify their buildings
- KONE is among top climate change performers according to CDP with A or A- score for the 11th consecutive year
- KONE became the first in the industry to achieve carbon neutral manufacturing units globally

# ... embedded in how we conduct our business

- Sustainability is included in our strategic targets and reflected in our culture, values, processes and policies
- KONE is committed to conducting business in a sustainable way, and have received recognition of it

# ... a prerequisite for long-term growth and success

- Sustainability supports us in creating value for our stakeholders, including shareholders
- KONE has 36 best-in-class energy efficiency references for elevator and escalator platforms according to the international ISO 25745 standard



## KONE's climate pledge



Industry's first science-based targets and carbon-neutral operations by 2030

PRODUCTS AND VALUE CHAIN

-40%

emissions per product ordered

**OWN OPERATIONS** 

-50%

in absolute emissions

100% carbon-neutral operations\*

\*KONE's pledge in addition to science-based targets

#### Material used

#### Lifetime energy consumption of products

Vehicle fleet and facilities

Base year 2018

Products and value chain (Scope 3) related emissions: ~12M tCO2e

Own operations (Scope 1&2) related emissions: ~0,2M tCO2e. Share of renewable electricity 33%.

100%

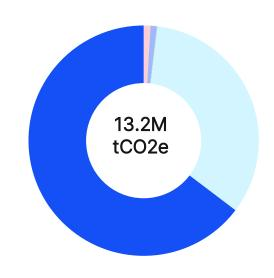
renewable

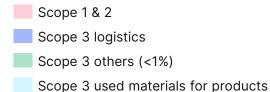
electricity



# KONE's carbon footprint 2022

A clear majority of our emissions come from the value chain



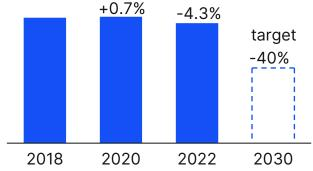


Scope 3 product lifetime energy consumption

Scope 1 & 2 emissions\*



Scope 3 emissions\*\*



<sup>\*</sup>Compared to 2018, SBTi baseline.

Share of renewable electricity in our operations globally

+3.5% Increase in logistics emissions relative to delivered units<sup>1</sup>

91% Share of recycled or incinerated waste in our operations

Share of waste in our manufacturing units that was landfilled

<sup>\*\*</sup>Includes emissions related to our products' materials (purchased goods and services) and lifetime energy consumption (use of sold products), compared to 2018, SBTi baseline

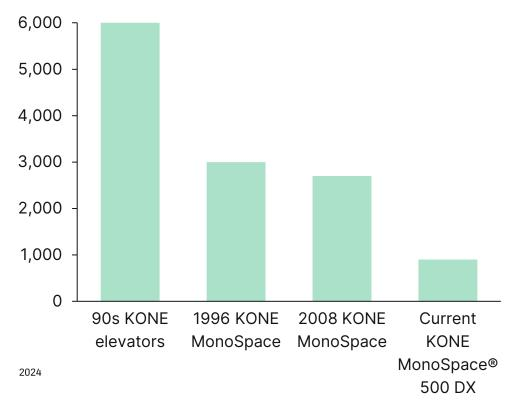
<sup>&</sup>lt;sup>1</sup> Increase was mainly due to air freight emissions, which increased as logistics disruptions resulted in KONE having to manage its customers' deliveries in a sub-optimal manner. KONE has set a separate target of a 4% annual reduction in its Scope 3 logistics carbon footprint relative to units delivered.



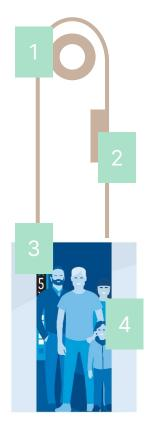
## We are proud to be the leader in energy-efficiency

## KONE's current volume elevator is up to 90% more energy efficient than in the 90s

Annual energy consumption (kWh/year)



#### How the KONE MonoSpace® 500 DX saves energy



- KONE EcoDisc® hoisting machinery is highly efficient and reduces the energy consumption of the elevator
- 2 Eco-efficient regenerative drive enables energy to be reused within the building and cuts energy consumption by up to 35%
- Long-lasting LED lighting lasts 10 times longer and is 80% more efficient than halogen lighting
- 4 More advanced standby solutions power down the equipment when not used and provide substantial energy savings, especially in residential buildings with low or medium traffic



# Eco-efficiency in every phase of a building's lifecycle



1. Trusted partner in green building development Ensuring healthy materials, helping to reduce on-site energy consumption and reducing the carbon footprint of the building. We publish the environmental impact of KONE products and contribute to developing global energy management standards.



#### 2. Eco-efficient installation

Considering the environment when installing New Building Solutions. Our well-planned and efficient installation processes minimize the adverse environmental impacts of installation work and our systems ensure we reduce our chemical use and handle waste efficiently on site.

Up to 70% energy savings By modernizing an elevator





**4. Eco-efficiency through Modernization**Applying a range of solution to make the biggest difference with the lowest possible environmental impact. Our Modernization solutions range from retrofitting LED lights to a completely new elevator with energy-regeneration technology



#### 3. Efficient Service processes

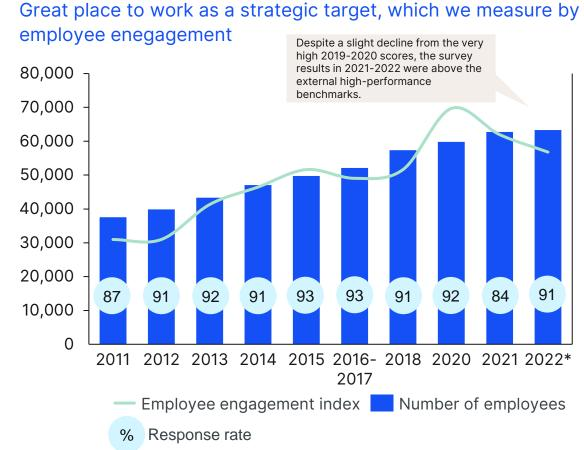
Using smart technologies and a green vehicle fleet to minimize emissions and maximize efficiency. Remote monitoring solutions reduce unnecessary technician callouts. By carrying optimized spare part stocks in our vehicles, we reduce warehouse visits, further decreasing emissions.



# Supporting continuous learning and professional growth

#### People are key to the success of KONE's strategy

- We must develop and obtain new competences e.g. in digitalization, understanding customers' businesses, consultative selling and leading transformations
- We offer versatile opportunities that support personal growth and career development
  - +8,500 courses in 36 languages
  - New training programs e.g. in solution selling and strategic sourcing
  - Modern learning methods, e.g. VR, AR & mobile learning
  - Performance discussions at least twice a year, completed with a talent review process and individual development plan
  - Mentorship program, talent program, 360 assessments



\*KONE changed the employee engagement index vendor in 2022 and thus results from previous

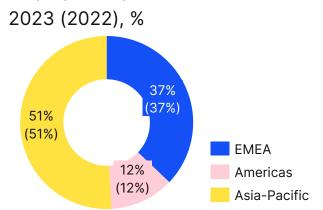
years are not fully comparable.

2024 Response rate 59



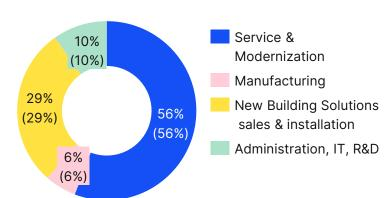
# We value diversity in all forms and see it as a strenght

#### Employees by market



#### Employees by job category

2022 (2021), %



#### **Employee figures**

**63,536**Total number of

Total number of employees, end of 2023

25.2%

Share of women, director level positions

17%

Share of women, Executive Board

44%

Share of women, Board of Directors 12%

Share of women, employees

152

Nationalities

7.9%

Voluntary turnover rate

Our future success depends on our ability to build diverse and inclusive teams, communities and networks

- Diversity training for talent acquisition teams
- Our efforts to increase diversity through recruitment has resulted in a large number of applicants and hires from outside the elevator and escalator industry
- KONE is a member of the European Round Table for Industry's (ERT) Energy and Climate Change Working Group, as well as Diversity and Inclusion Task Force
- Based on the annual salary review covering over 40,000 KONE employees, women and men are on a global level compensated equally at KONE
- Diversity KPIs: cultural diversity in global teams, share of women in employees, director level positions, the Executive Board and the Board of Directors



## Global DEI goals at KONE



Gender diversity

 Have 35% of director-level positions held by women by 2030



Diversity of experiences and perspectives

Continue to increase the diversity of experiences and perspectives by systematically hiring people from outside our industry, with competencies that complement ours



Cultural diversity

 Aim to become as diverse as our customers and the communities we serve. As a specific action, we work to increase cultural diversity in our global business units and functions.



Inclusion

Work together to build an inclusive culture that celebrates diversity, for example, through continuous coaching for our leaders and by providing practical tips and facts for employees to learn and lead the way for an inclusive culture

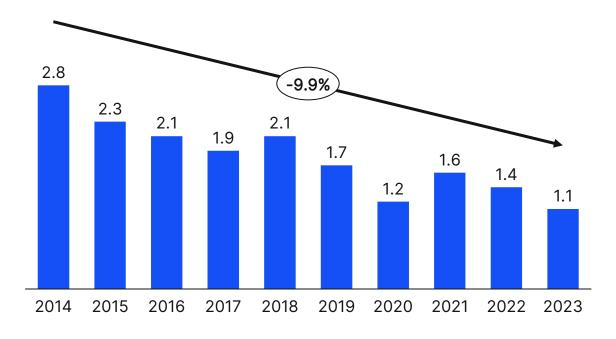


# Safety is our top priority and an integral part of our strategy

- We enhance the safety of our products and services through rigorous attention to design, manufacturing, installation and maintenance processes
- KONE has a company-wide safety management system in place to guide us in achieving continual improvement
- KONE core safety principles support in controlling the main risks in the workplace and keep our workers safe
- Safety is a joint effort involving everyone
- Promoting safety awareness among our employees but also our customers and end consumers with active communication and training
- We contribute actively to the development of safety codes and standards
- In 2023, our industrial injury frequency rate (IIFR) was 1.1 (2022: 1.4). We
  continue to target zero injuries and in order to move towards our ultimate
  target, our target is to reach IIFR 0.6 by 2030
- In order to increase transparency, we started disclosing fatalities of KONE employees in 2018 (2022: 3 fatalities)

With a proactive approach to safety, we have successfully reduced injuries

IIFR, KONE employees



# Safety every stop of the way

#### Office

Safe facilities and awareness through health and safety training and internal communication

**Production site** 

certified

Careful control of raw materials

ISO 9001, 14001 and 45001 / OHSAS 18001

and production processes

#### **Suppliers**

Clear safety and quality requirements which are continuously measured

#### R&D

Potential safety hazards are identified and eliminated

#### Installation

Processes and certified installation methods designed to enhance safety, quality and reliability

#### Modernization

Upgrade or replacement solutions that meet the latest safety standards Professional technicians following strict safety guidelines

#### Service

Preventative service methods to enhance safe functioning of equipment Regular training, coaching and auditing to assure safety

#### Use

Support to customers and building owners in promoting safe use Safety events and communication for users



# We engage in ethical business practices

The KONE Code of Conduct applies to all KONE employees and covers topics such as

- Conflicts of interest
- Corruption
- Competition compliance
- Trade compliance
- Workplace well-being
- Health and safety
- Environmental compliance
- Human rights
- Privacy, fraud and theft
- · Cybersecurity, intellectual property and confidentiality
- External communications
- Insider trading

- KONE's Code of Conduct sets out our commitment to integrity, honesty and fair play. It explains how we conduct our business in a responsible and ethical manner in order to win and retain customer trust
- KONE Code of Conduct is complemented by our Supplier and Distributor Code of Conducts
- KONE's Competition Compliance Policy outlines our unambiguous position against anti-competitive practices
- KONE Code of Conduct e-learning course is available in 33 different languages
- Read more about KONE's Human Rights Policy



# Building strong relationships with suppliers

- KONE thoroughly assesses its suppliers as part of risk management
- KONE's Supplier Excellence Certification Program assesses our key suppliers' sites based on criteria such as environmental and quality management systems, performance scorecards, and supplier audit results
- All suppliers are required to act in compliance with the KONE Supplier Code of Conduct, which addresses topics such as egal compliance, ethical conduct, our zero tolerance for bribery and corruption, and the standards we require from our suppliers in terms of labor and human rights, health and safety, and environmental issues
- Annual Supplier Day and supplier survey to key strategic suppliers to track and drive continuous improvement





## KONE's general governance principles

KONE's administrative bodies and officers with the greatest decision-making power



General Meeting of Shareholders



Board of Directors



Chairman of the Board



President and CEO

- The duties and responsibilities of KONE Corporation's various governing bodies are determined by Finnish law and KONE's corporate governance principles.
- KONE complies with the Finnish Corporate Governance Code with a few exceptions due to KONE's ownership structure as a family company. Exceptions:
  - Recommendation 17: Independence of the company of the members of the remuneration committee
  - Recommendation 18: Independence of the company of the members of the nomination committee



### **Dedicated Board of Directors**



Antti Herlin
Chairman of the Board



Vice Chair of the Board



Matti Alahuhta

Member of the Board



**Susan Duinhoven**Member of the Board



**Marika Fredriksson**Member of the Board



**liris Herlin**Member of the Board



**Timo Ihamuotila**Member of the Board



**Ravi Kant**Member of the Board



**Krishna Mikkilineni**Member of the Board

- 67% independent members\*
- 33% female
- When proposing members to the Board, attention is paid to the candidates' broad and mutually complementary background, experience, expertise, age, gender and views of both KONE's business and other businesses
- The Board of Directors has two Committees, the Audit Committee and the Nomination and Compensation Committee

<sup>\*</sup> The independence of the members of the Board is assessed in line with the independence criteria of the Finnish Corporate Governance Code



# More information

**Investor Relations website** 

kone.com/investors

#### Sanna Kaje

Interim Head of Investor Relations

+358 (0)204 75 0031

sanna.kaje@kone.com

#### **Anna Erholm**

**Investor Relations Manager** 

+358 (0)204 75 0008

anna.erholm@kone.com

#### Liisi Muurinen

Senior Investor Relations Specialist

+358 (0)204 75 4925

liisi.muurinen@kone.com





# Appendix



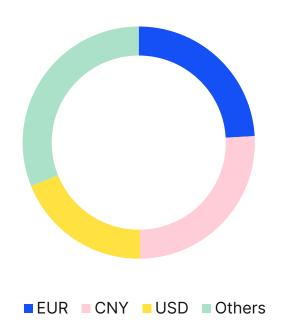
# Financials



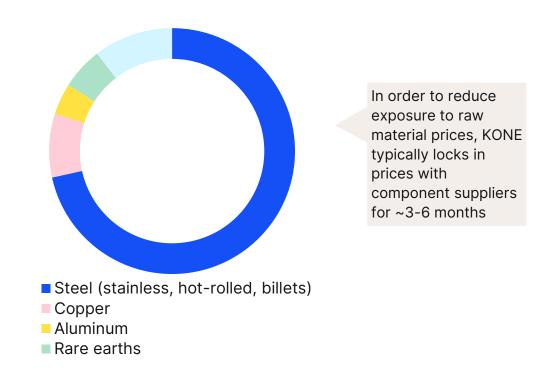
# KONE's FX and raw material exposure

#### KONE's foreign exchange exposure

Sales by currency 1 – 12/2023

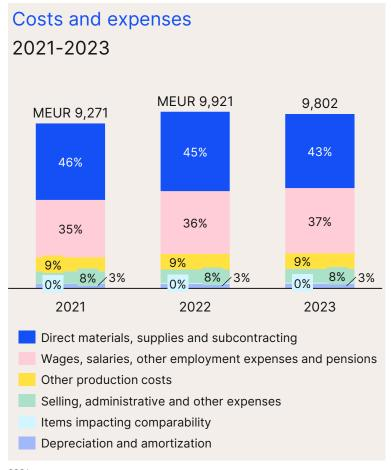


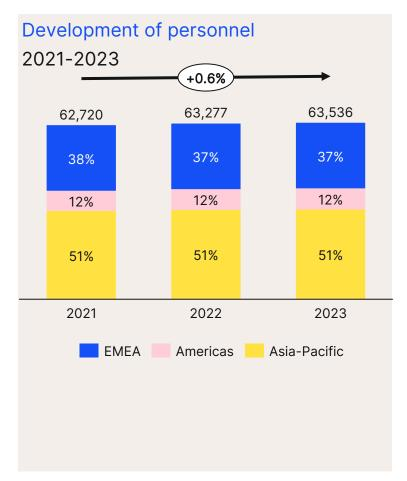
# KONE's raw material exposure is <10% of sales Indicative





# Variable costs comprice a significant portion of the cost base, especially in the New Building Solutions business





## New Building Solutions and Modernization

- Majority of costs from direct materials, supplies and installation subcontracting
- Subcontracting on a project-by-project basis, allowing flexibility to adjust cost base in case of sales headwinds

#### Service

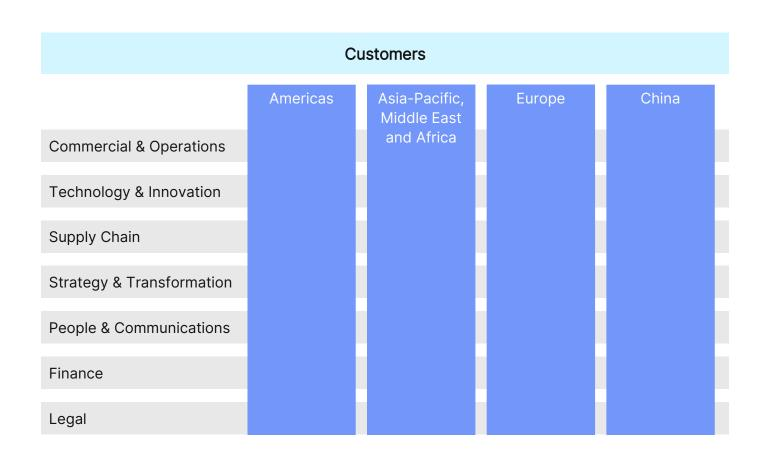
- Majority of costs from salaries and car fleet
- Costs mainly related to employees in recurring and stable Service business
- Service contracts often include cost escalation clauses



# Organization and management



# **KONE** organization



#### Customers

Getting the best of global and local

#### Areas and local teams


- Serving our customers
- Commercial strategies, business development, execution
- Full chain results of each of our businesses

#### **Global functions**

- Enabling Areas' success
- Scale from leading products and solutions and global supply
- Aligned strategy, operating model, culture and leadership



## Strong Executive Board with diverse backgrounds











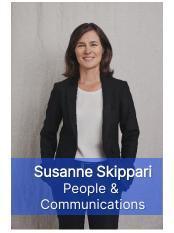














<sup>\*</sup>Nicolas Alchal acts as an interim Executive Vice President for Europe Area, from March 1, 2024 until early 2025 during Karla Lindahl's (EVP, Europe) maternity leave, after which Nicolas Alchal will take the position as the Executive Vice President, Strategy & Transformation. Kaori Uehigashi serves as an interim Executive Vice President for Strategy & Transformation organization until the end of 2024.



# Some of our iconic references


# 110 North Wacker Dr. CHICAGO, USA

- A world-class office experience comprising 57 stories and 1.6 million sq. ft. of prime office space.
- The tallest and one of the largest office buildings to be built in Chicago in nearly 30 years.
- Home to some of America's biggest corporations, this state-of-the-art skyscraper features the latest in technologies, providing the best tenant experience.
- Future-proof technologies are also the key to a sustainable footprint of the equipment during the whole life cycle of the building.



# Bloomberg LONDON, UK

- Bloomberg's new European headquarters occupies an entire London city block.
- Its 18 glass elevators are a centerpiece of the collaboration-focused design.
- They are a window into a building ranked as one of the most sustainably designed office developments in the world.



### K-Kampus HELSINKI, FINLAND

- Smart, flexible and sustainable in design, K-Kampus is an energyefficient multi-tenant office, and the first in Finland to boast carbon-neutral waste management.
- Optimizing people flow was a vital ingredient in the design, which offers flexibility far into the future and provides employees and partners a "micro society" for collaboration.



# Finland Pavilion DUBAI EXPO 2020

- With an estimated 25 million visitors over the 6 months of the Expo 2020 Dubai, the event brought the world together.
- A striking tent-meets-snow motif forms the basis for the structure that is the Finland Pavilion.
- KONE is helping provide smooth people flow and multisensory experiences to the Pavilion's visitors.



## Beijing Daxing International Airport

DAXING DISTRICT, BEIJING, CHINA

- Designed to look like a mythical phoenix in flight, Beijing Daxing airport was inspired by traditional Chinese architecture and blends classical and modern elements.
- Beijing's second-largest airport, it accommodates 45 million passengers by 2021 and 100 million with planned expansions.
- The efficient radial structure aims to allow passengers to reach the flight gates within 30 minutes of the building, and in 8 minutes from the building's core.

